

# f1 recruitment ltd April-June 2021 Candidates Interviewed Inclusion Statistics

https://www.noturningback2020.com

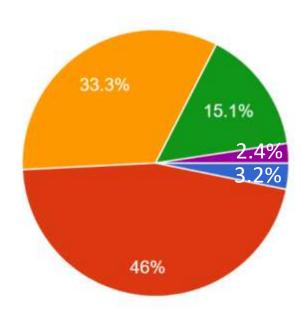




#### **KEY FINDINGS THIS QUARTER**

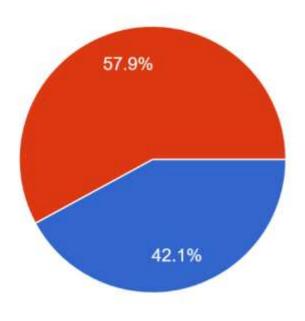
- Our candidate portfolio is 26.2% non white made up of 7.9% black, 11.1% Asian and 4.8% mixed/multiple ethnic.
- The highest % of black candidates we met are under the age of 34 and the highest % of Asian candidates are between 35 and 44 years of age.
- 28.5% of the candidates we placed this quarter were from black, Asian, minority ethnic groups.
- Age breakdown 25-34 46%, 35-44 33.3% and 45+ 20.7%.
- Gender 42.1% female and 57.9% male last quarter we interviewed over 54% female candidates
- Family Educational background 38.9% of candidates neither parent went to university
- Socio-Economic background 8% were eligible for free school meals
- We manage and co-fund the NoTurningBack2020 Careers Outreach Programme to minority ethnic and lower socio economic students at UK schools, colleges & universities. Please use the NTB2020 Early Careers Job Zone. To advertise roles up to £35,000 for free follow this link <u>https://www.noturningback2020.com/registration/</u>

# Breakdown of Age



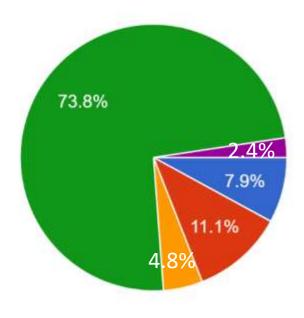


#### Breakdown of Gender



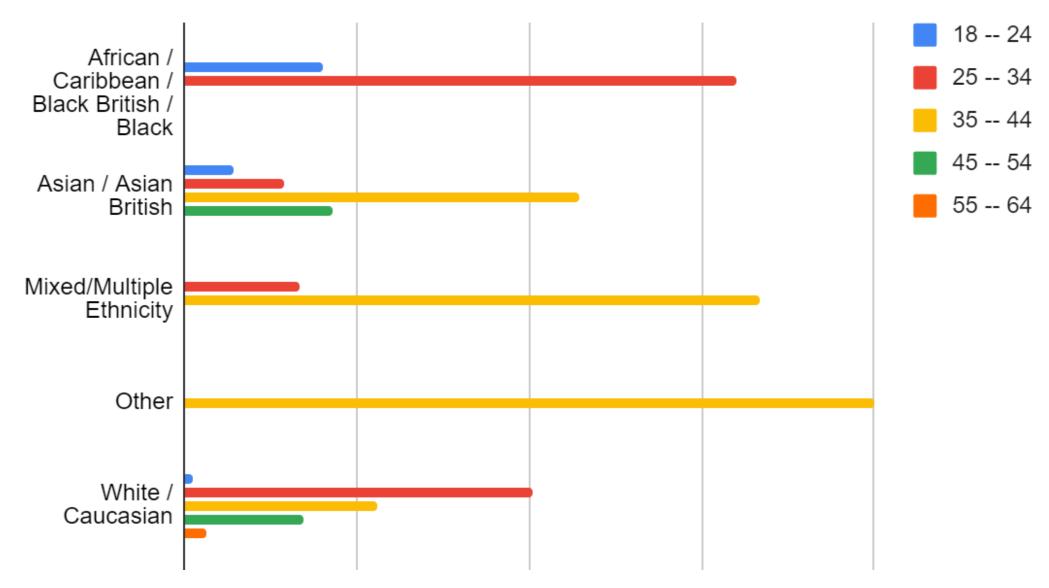


#### Breakdown of Ethnicity

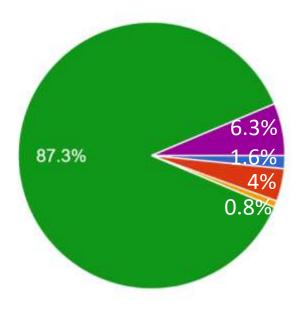




Breakdown of Ethnicity by Age

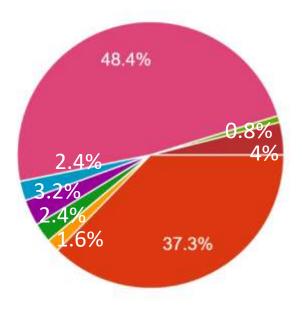



#### Sexual Orientation



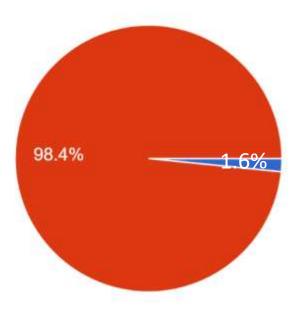


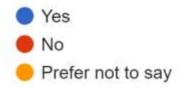
#### Breakdown by Religion



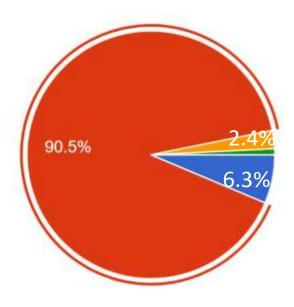


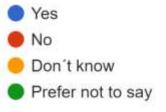
# Disability



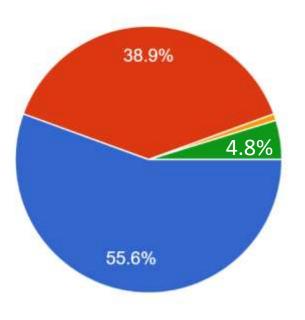


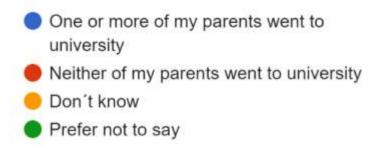
### Neuro-diversity



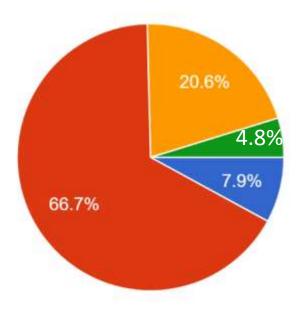


#### Family Educational Background





### Socio Economic Background



I was eligible for free school meals
I wasn't eligible for free school meals
Don't know
Prefer not to say