

## f1 recruitment Itd

April-June 2021

# Candidates Interviewed Inclusion Statistics

https://www.noturningback2020.com

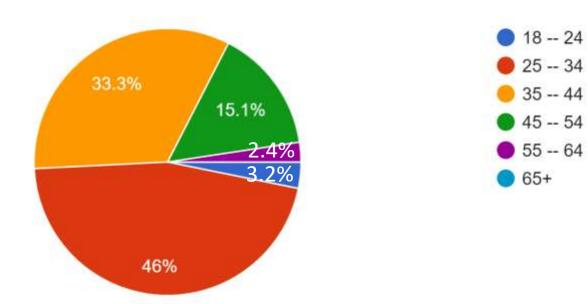




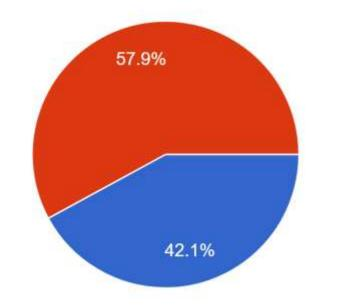
#### KEY FINDINGS THIS QUARTER

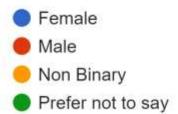
- Our candidate portfolio is 26.2% non white 7.9% from black, 11.1% from Asian and 4.8% from mixed/multiple ethnic communities
- The highest % of black candidates we met are under the age of 34 and the highest % of Asian candidates are between 35 and 44 years of age.
- 28.5% of the candidates we placed this quarter were from black, Asian, minority ethnic groups.
- Age breakdown 25-34 46%, 35-44 33.3% and 45+ 20.7%.
- Gender 42.1% female and 57.9% male last quarter we interviewed over 54% female candidates
- Family Educational background 38.9% of candidates neither parent went to university
- Socio-Economic background 8% were eligible for free school meals
- We manage and co-fund the NoTurningBack2020 Careers Outreach Programme to minority ethnic and lower socio economic students at UK schools, colleges & universities. Please use the NTB2020 Early Careers Job Zone. To advertise roles up to £35,000 for free follow this link <a href="https://www.noturningback2020.com/registration/">https://www.noturningback2020.com/registration/</a>

## Breakdown of Age

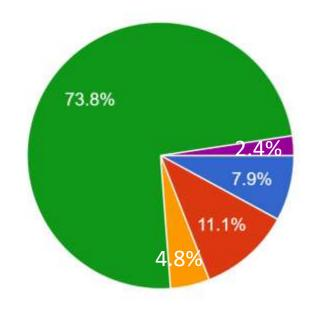


#### Breakdown of Gender



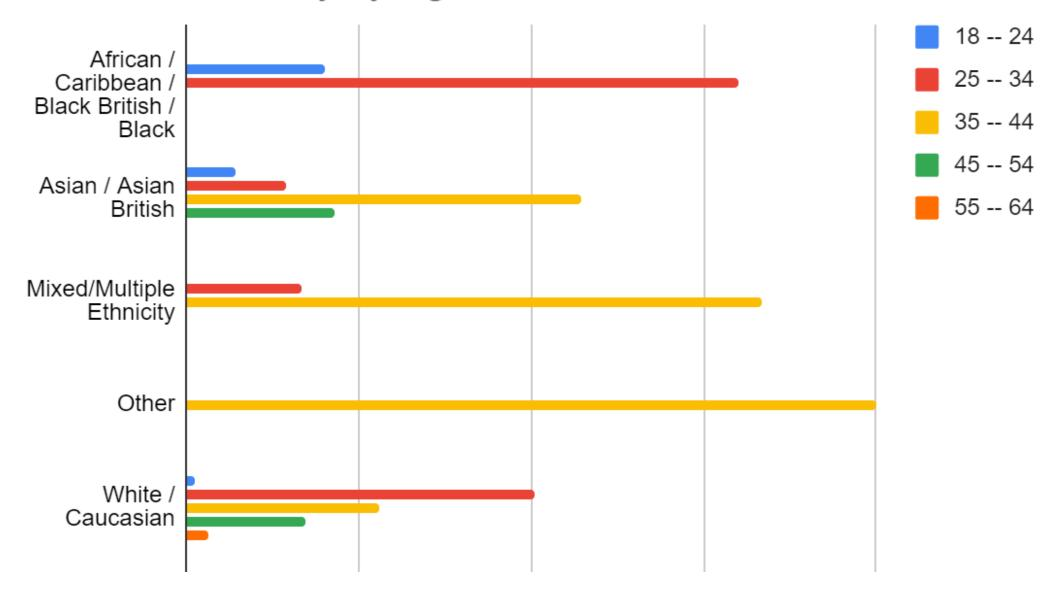


### Breakdown of Ethnicity

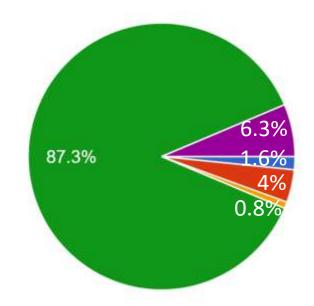


- African / Caribbean / Black British / Black
- Asian / Asian British
- Mixed/Multiple Ethnicity
- White / Caucasian
- Other

#### Breakdown of Ethnicity by Age

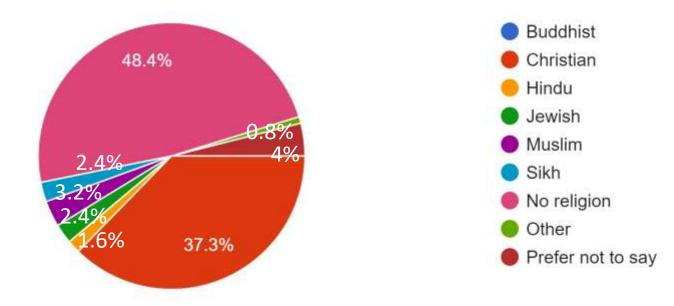


#### Sexual Orientation

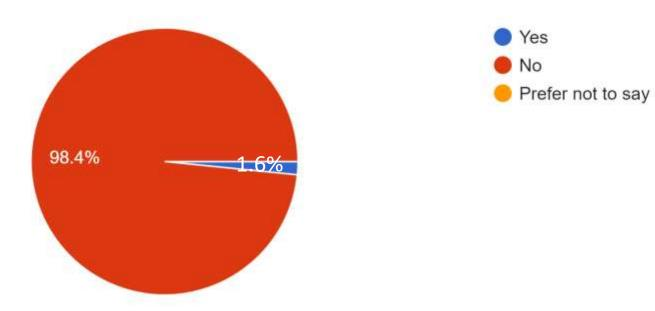




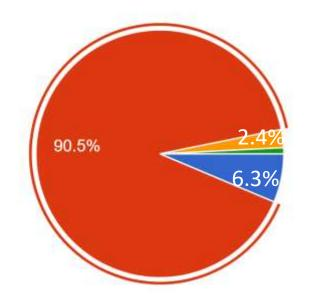
## Breakdown by Religion



## Disability

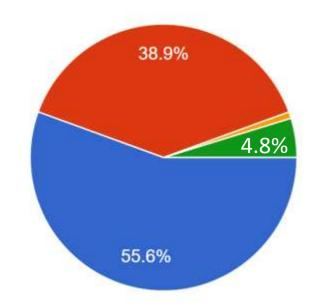


## Neuro- diversity



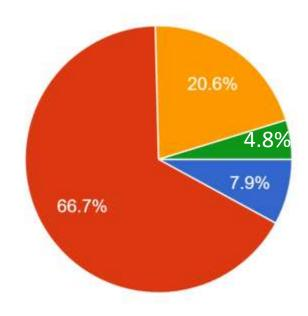


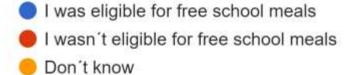
## Family Educational Background



- One or more of my parents went to university
- Neither of my parents went to university
- Don't know
- Prefer not to say

## Socio Economic Background





Prefer not to say